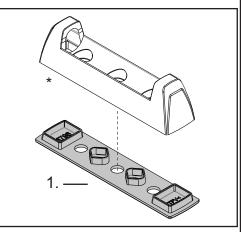


RHINO-RACK

QMFK05

*Note:

RLT600 Parts as separate. Fix the Quick Mount Rubber Flat Base into the Quick Mount Leg base as shown.



Item	Component Name	Qty	Part No.
1	Quick Mount Rubber Flat Base	6	M796
2	Instructions	1	R769

Issue: 01 Document No: R769 Prepared: Kayle Everett

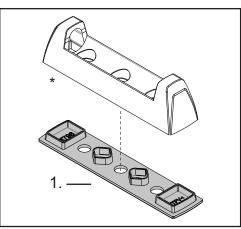


QMFK05

*Note:

shown.

RLT600 Parts as separate. Fix the Quick Mount Rubber Flat Base into the Quick Mount Leg base as



Item	Component Name	Qty	Part No.
1	Quick Mount Rubber Flat Base	6	M796
2	Instructions	1	R769

Issue: 01 Document No: R769 Prepared: Kayle Everett

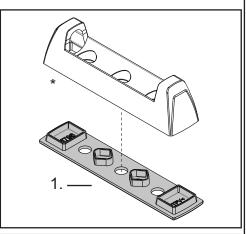


RHINO-RACK

QMFK05

*Note:

RLT600 Parts as separate. Fix the Quick Mount Rubber Flat Base into the Quick Mount Leg base as shown.



ĺ	Item	Component Name	Qty	Part No.
	1	Quick Mount Rubber Flat Base	6	M796
	2	Instructions	1	R769

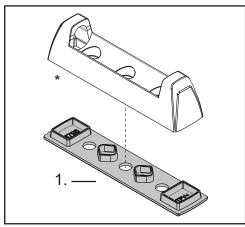
Issue: 01 Document No: R769 Prepared: Kayle Everett

RHINO-RACK

QMFK05

*Note:

RLT600 Parts as separate. Fix the Quick Mount Rubber Flat Base into the Quick Mount Leg base as shown.



Item	Component Name	Qty	Part No.
1	Quick Mount Rubber Flat Base	6	M796
2	Instructions	1	R769

Issue: 01 Document No: R769 Prepared: Kayle Everett

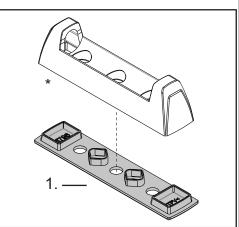


RHINO-RACK CONTROLL

QMFK05

*Note:

RLT600 Parts as separate. Fix the Quick Mount Rubber Flat Base into the Quick Mount Leg base as shown.



Item	Component Name	Qty	Part No.
1	Quick Mount Rubber Flat Base	6	M796
2	Instructions	1	R769

Issue: 01 Document No: R769 Prepared: Kayle Everett

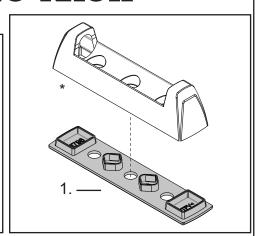


RHINO-RACK CONTROLLED

QMFK05

*Note:

RLT600 Parts as separate. Fix the Quick Mount Rubber Flat Base into the Quick Mount Leg base as shown.



Item	Component Name	Qty	Part No.
1	Quick Mount Rubber Flat Base	6	M796
2	Instructions	1	R769

Issue: 01 Document No: R769 Prepared: Kayle Everett